



Sentinelles



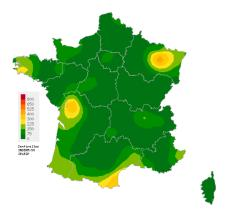


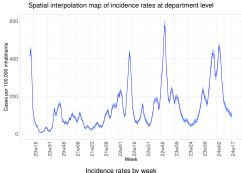
Observed situation in general practice for the week 18 of the year 2024, from 04/29/2024 to 05/05/2024

Acute Respiratory Infection (ARI)

Covid-19, Influenza and other respiratory viruses

Low activity in general practice





In mainland France, last week (2024w18), the incidence rate of ARI cases consulting in general practice was estimated at 98 cases per 100,000 population (95% CI [83; 113]).

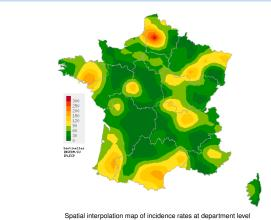
Subject to future data consolidation, this rate is **stable** compared to the previous week (consolidated data for 2024w17: 104 [90; 118]).

You will find more detailed information on ARI on page 2 and complete national and regional data on page 3 of this bulletin.

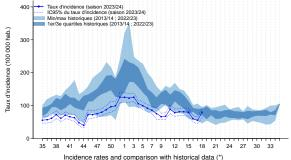
ARI are caused by a variety of respiratory viruses including SARS-CoV-2 (Covid-19), influenza viruses, and other respiratory viruses such as RSV, rhinovirus and metapneumovirus. The purpose of ARI surveillance is to monitor outbreaks of these virus.

Acute diarrhea

Low activity in general practice



Spatial interpolation map of incluence rates at department leve



In mainland France, last week (2024w18), the incidence rate of acute diarrhea cases seen in general practice was estimated at 80 cases per 100,000 population (95% CI

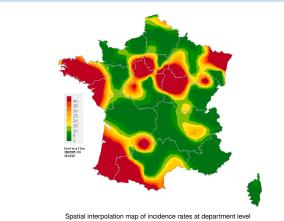
[64; 96]). Subject to future data consolidation, this rate is **slightly increasing** compared to the previous week (consolidated data for 2024w17: 55 [45; 65]) and corresponds to a **similar activity level** compared to those usually observed at this time of the year. Complete national and regional data are available on the last page of this bulletin.

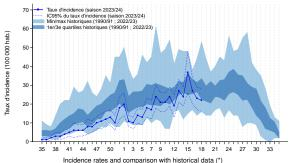
The purpose of acute diarrhea surveillance is to monitor gastroenteritis outbreaks.

(*) Incidences of acute diarrhea were greatly reduced march 2020 and august 2021 by containment and sanitary measures to control the Covid-19 pandemic. They are not included in historical comparisons.

Chickenpox

Moderate activity in general practice





In mainland France, last week (2024w18), the incidence rate of Chickenpox cases seen in general practice was estimated at 22 cases per 100,000 population (95% CI [16; 28]).

Subject to future data consolidation, this rate has been **decreasing for three** weeks (consolidated data for 2024w17: 23 [17; 29]) and corresponds to a **low activity level** compared to those usually observed at this time of the year.

Complete national and regional data are available on the last page of this bulletin.

(*) Incidences of Chickenpox cases during the 2019/2020 and 2020/2021 seasons were greatly reduced by the Covid-19 pandemic containment and health measures. They are not included in historical comparisons.











Observed situation in general practice for the week 18 of the year 2024, from 04/29/2024 to 05/05/2024

Acute respiratory infection (ARI) - Additional data

Modalities of ARI monitoring by the Sentinelles Network

Every year, viruses with respiratory tropism circulate in mainland France causing acute respiratory infections (ARI). These viruses are mainly SARS-CoV-2 (COVID-19), respiratory syncytial virus (RSV), influenza viruses, rhinovirus and metapneumovirus.

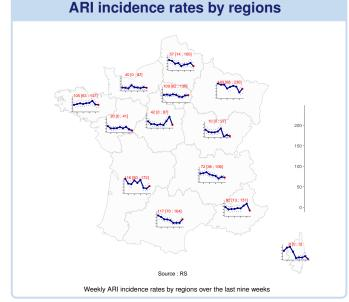
In order to carry out this surveillance, Sentinel general practitioners have been reporting the number of cases of acute respiratory infection (ARI) seen in consultation (or teleconsultation), according to the following definition: **sudden onset of fever (or feeling of fever) and respiratory signs.**

Descriptive data are also collected for each patient, including the results of laboratory diagnostic tests for Covid-19 (RT-PCR or antigenic test).

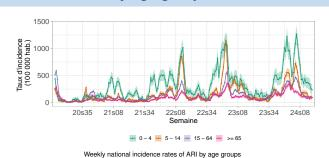
Virological surveillance is also carried out between October and April by Sentinel general practitioners and pediatricians, and general practitioners from the University department of general practice of Rouen. Each week, a sample of patients consulting for an ARI is taken, in order to identify different respiratory viruses and monitor their circulation.

From this clinical and virological information, it is possible to estimate the number of Covid-19 cases among ARI cases seen in general medical consultations.

A DL incidence retech by regions



ARI incidence rates by age groups



Last week (2024w18), subject to future data consolidation, inci-

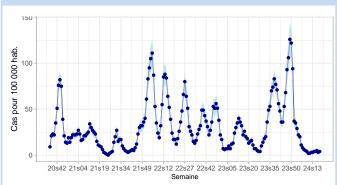
dence rate was **stable in all age groups** compared to the previous week.

Description of IRA cases seen in general practice

Last week 2024w18, **224** cases of ARI were reported by Sentinelles general practitioners. Of these, 172 (77% of reported cases) were described and had the following characteristics:

- **Median age**: 37 years (range from 3 months to 96 years);
- Male/female sex-ratio: 0.83 (76/92);
- Risk factors: 10% (17/161) had risk factors for complications;
- **Hospitalization**: 2% (95% CI [0; 3.6]) of patients were hospitalized after the consultation (3/160).

Estimated incidence of Covid-19 cases seen in general practice



ARI incidence rate due to SARS-CoV-2 (Covid-19) observed in general practice since 2020w37

Las week (2024w18), the incidence rate of Covid-19 cases seen in general consultations for ARI has been estimated at **4 cases per 100,000 population** (95% CI [3; 6]) corresponding to 2,789[1,734; 3,844] new cases. This rate was **stable** in all age groups.

In conclusion

Last week (2024w18), subject to future data consolidation:

- the incidence of **ARI** cases seen in general practice was **stable in all age groups** compared to the previous week and was at a **low level of activity** (see opposite graphs).
- the incidence of **Covid-19** cases seen in general practice for an ARI was **stable in all age groups** compared to the previous week and was at a **low level of activity**.





Sentinelles





Observed situation in general practice for the week 18 of the year 2024, from 04/29/2024 to 05/05/2024

National incidence rates over the last 3 weeks (per 100,000 inhabitants)	2024w18 (unconsolidated) Incidence rate estimations [95% confidence interval]	2024w17 Incidence rate estimations [95% confidence interval]	2024w16 Incidence rate estimations [95% confidence interval]
Acute Respiratory Infection	98 [83 ; 113]	104 [90 ; 118]	101 [88 ; 114]
Acute diarrhea	80 [64 ; 96]	55 [45 ; 65]	60 [50 ; 70]
Chickenpox	22 [16 ; 28]	23 [17 ; 29]	27 [20 ; 34]

Regional incidence rates for the week 2024w18 (per 100,000 inhabitants)	Acute Respiratory Infection Incidence rate estimations [95% confidence interval]	Acute diarrhea Incidence rate estimations [95% confidence interval]	Chickenpox Incidence rate estimations [95% confidence interval]
Auvergne-Rhône-Alpes	72 [38 ; 106]	83 [38 ; 128]	10 [0 ; 21]
Bourgogne-Franche-Comté	10 [0 ; 27]	55 [2 ; 108]	37 [0 ; 80]
Bretagne	105 [63 ; 147]	112 [60 ; 164]	68 [29 ; 107]
Centre-Val de Loire	42 [0 ; 87]	58 [6 ; 110]	45 [0 ; 95]
Corse	0 [0 ; 0]	66 [0 ; 182]	5 [0 ; 20]
Grand Est	149 [68 ; 230]	76 [9 ; 143]	42 [0 ; 103]
Hauts-de-France	57 [14 ; 100]	111 [28 ; 194]	16 [0 ; 38]
Ile-de-France	109 [82 ; 136]	65 [46 ; 84]	15 [5 ; 25]
Normandie	40 [0 ; 87]	37 [0 ; 90]	4 [0 ; 11]
Nouvelle-Aquitaine	116 [60 ; 172]	78 [39 ; 117]	17 [1 ; 33]
Occitanie	117 [70 ; 164]	96 [53 ; 139]	21 [2 ; 40]
Pays de la Loire	20 [0 ; 41]	23 [1 ; 45]	16 [0 ; 34]
Provence-Alpes-Côte d'Azur	82 [13 ; 151]	28 [0 ; 58]	0 [0 ; 0]

Need more information?

Visit our website:

https://www.sentiweb.fr/

You are a french GP?

Contact us

https://www.sentiweb.fr/france/fr/inscrire

French Sentinel network

Pierre Louis Institute of Epidemiology and Public Health

UMR-S 1136 (Inserm - Sorbonne Université)

Phone: +33 144 738 435 | E-mail: sentinelles@upmc.fr

Since 1984, the "réseau Sentinelles" or Sentinelles network has been a research and health monitoring network in primary care (general medicine and paediatrics) in metropolitan France. The participation of physicians is voluntary. Currently, 584 physicians participate in the continuous surveillance activity (545 general practitioners and 39 paediatricians), allowing the production of weekly epidemiological reports.

Heads of Sentinel Network: Olivier Steichen, Thierry Blanchon

Publication: Yves Dorléans

Information system & biostatistics : Clément Turbelin

Monitoring manager : Marion Debin, Caroline Guerrisi

Regional branches	Heads	
Auvergne-Rhône-Alpes,	Marianne Sarazin	
Bourgogne-Franche-Comté		
Centre-Val de Loire,	Thierry Prazuck	
Pays de la Loire	Tilletty Flazuck	
Corse	Alessandra Falchi	
PACA	David Darmon	
Grand Est	Daouda Niaré	
Ile-de-France, Hauts-de-France	Mathilde François	
Bretagne, Normandie	Marie Pouquet	
Nouvelle-Aquitaine, Occitanie	Maryse Lapeyre-Mestre	

 $\underline{\text{See all the team}} \text{ - } \underline{\text{Ours partners}}$

Envie de participer à la veille sanitaire ?



Devenez acteur de la surveillance du Covid-19! Pas besoin d'être malade pour participer! Inscrivez-vous sur https://www.covidnet.fr/